

GOPEN ACCESS

Citation: Sjögren K-G, Olalde I, Carver S, Allentoft ME, Knowles T, Kroonen G, et al. (2020) Kinship and social organization in Copper Age Europe. A cross-disciplinary analysis of archaeology, DNA, isotopes, and anthropology from two Bell Beaker cemeteries. PLoS ONE 15(11): e0241278. https://doi.org/10.1371/journal.pone.0241278

Editor: Siân E. Halcrow, University of Otago, NEW ZEALAND

Received: October 30, 2019

Accepted: October 12, 2020

Published: November 16, 2020

Copyright: © 2020 Sjögren et al. This is an open access article distributed under the terms of the Creative Commons Attribution License, which permits unrestricted use, distribution, and reproduction in any medium, provided the original author and source are credited.

Data Availability Statement: All relevant data are within the manuscript and its <u>Supporting</u> Information files. Genetic sequence data are available from the European Nucleotide Archive at accession number PRJEB37093.

Funding: FB, RH, KR-B, VH: Fritz-Thyssen-Stiftung project RR8322. KK, K-G S: Swedish Riksbanken grant M16-0455:1. VHeyd: ERC Advanced grant 788616. The funders had no role in study design,

RESEARCH ARTICLE

Kinship and social organization in Copper Age Europe. A cross-disciplinary analysis of archaeology, DNA, isotopes, and anthropology from two Bell Beaker cemeteries

Karl-Göran Sjögren ¹, Iñigo Olalde ^{2,3}, Sophie Carver⁴, Morten E. Allentoft^{5,6}, Tim Knowles ⁴, Guus Kroonen ^{7,8}, Alistair W. G. Pike⁹, Peter Schröter¹⁰, Keri A. Brown¹¹, Kate Robson Brown⁴, Richard J. Harrison⁴, Francois Bertemes¹², David Reich^{2,13,14}, Kristian Kristiansen^{1*}, Volker Heyd^{15*}

1 Department of Historical Studies, University of Gothenburg, Gothenburg, Sweden, 2 Department of Genetics, Harvard Medical School, Boston, MA, United States of America, 3 Institute of Evolutionary Biology, CSIC-Universitat Pompeu Fabra, Barcelona, Spain, 4 Department of Anthropology and Archaeology, University of Bristol, Bristol, United Kingdom, 5 Trace and Environmental DNA (TrEnD) Laboratory, School of Molecular and Life Sciences, Curtin University, Perth, Australia, 6 Lundbeck Foundation GeoGenetics Centre, GLOBE Institute, University of Copenhagen, Copenhagen, Denmark, 7 Department for Nordic Studies and Linguistics, University of Copenhagen, Copenhagen, Denmark, 8 Leiden University Centre for Linguistics, Leiden University, Leiden, The Netherlands, 9 Department of Archaeology, University of Southampton, Southampton, United Kingdom, 10 Staatssammlung für Anthropologie und Paläoanatomie, München, Germany, 11 Department of Earth and Environmental Sciences, Manchester Institute of Biotechnology, University of Manchester, Manchester, United Kingdom, 12 Institut für Kunstgeschichte und Archäologien Europas, Martin-Luther Universität Halle-Wittenberg, Halle (Saale), Germany, 13 Broad Institute of MIT and Harvard, Cambridge, MA, United States of America, 14 Howard Hughes Medical Institute, Boston, MA, United States of America, 15 Department of Cultures / Archaeology, University of Helsinki, Helsinki, Finland

* volker.heyd@helsinki.fi (VH); kristian.kristiansen@archaeology.gu.se (KK)

Abstract

We present a high-resolution cross-disciplinary analysis of kinship structure and social institutions in two Late Copper Age Bell Beaker culture cemeteries of South Germany containing 24 and 18 burials, of which 34 provided genetic information. By combining archaeological, anthropological, genetic and isotopic evidence we are able to document the internal kinship and residency structure of the cemeteries and the socially organizing principles of these local communities. The buried individuals represent four to six generations of two family groups, one nuclear family at the Alburg cemetery, and one seemingly more extended at Irlbach. While likely monogamous, they practiced exogamy, as six out of eight non-locals are women. Maternal genetic diversity is high with 23 different mitochondrial haplotypes from 34 individuals, whereas all males belong to one single Y-chromosome haplogroup without any detectable contribution from Y-chromosomes typical of the farmers who had been the sole inhabitants of the region hundreds of years before. This provides evidence for the society being patrilocal, perhaps as a way of protecting property among the male line, while in-marriage from many different places secured social and political networks and prevented inbreeding. We also find evidence that the communities practiced selection for which of their data collection and analysis, decision to publish, or preparation of the manuscript.

Competing interests: The authors have declared that no competing interests exist.

children (aged 0–14 years) received a proper burial, as buried juveniles were in all but one case boys, suggesting the priority of young males in the cemeteries. This is plausibly linked to the exchange of foster children as part of an expansionist kinship system which is well attested from later Indo-European-speaking cultural groups.

Introduction

Recent genetic research has made it clear that the third millennium BC was a period of a series of migrations from the Caspian-Pontic steppe towards central and, later, western Europe, leading first to the formation of the Corded Ware (c.2900-2100 BC) and then the Bell Beaker complexes (c.2750-2000 BC) [1-3]. This is also evidenced in a shared burial ritual in Central Europe, characterized by individual burials and strict differentiation between males and females in the orientation of the body [4]. The genetic admixture that resulted from these migrations still characterizes modern European populations, just as it is very likely that predecessors of one or several Indo-European languages spoken in Europe today were carried by these migrations [5, 6].

However, many questions about the scale, extend and speed of the events are still open, as we can only infer hypotheses about the triggers, mechanisms, and group or individual dynamics of these transformations. It is also still not well understood how it was possible for these populations to establish and maintain their cultural, social and linguistic coherence over time. For the Corded Ware complex it has been suggested that initial migrations were dominated by males, who married in women probably from residing Neolithic populations [6–9], although at present it is debated whether the genetic evidence for male-dominated migrations contributing to these groups is compelling [10, 11]. There is also evidence that the individual groups most likely practiced patrilocality and exogamy at a community level [7, 12].

We wanted to test if such a pattern of kinship, patrilocal residence and exogamous marriage persisted for the following Bell Beaker culture in Central Europe, which has been partly suggested by recent research on Bell Beaker and Early Bronze Age burial communities from the Lech valley around the city of Augsburg in Bavaria [13, 14]. We also wanted to test a proposition from Knipper et al. [13] that such marriage pattern would lead to increasing gene pool diversification. Here, we propose that such a degree varied with the complexity of social alliances and that a larger alliance network leads to more variety in, for example, mitochondrial lineages. Finally, we wish to test if male lineages were maintained through time. In the concluding section, we discuss which social mechanisms and institutions would support such a long-term genetic and possibly linguistic stability.

Our reference point to assess these hypotheses are findings coming from two cemeteries of the late Bell Beaker culture of South Germany [15], both located close to the Danube river, only 17 kilometers apart from each other, and roughly belonging to the same chronological horizon (Fig 1). Both cemeteries, Irlbach (IRL; county of Straubing-Bogen) and Alburg (ALB; -Lerchenhaid; city of Straubing) were entirely excavated during rescue excavations in the 1980s and are documented as 24 and 18 graves, respectively.

Both cemeteries have received a detailed archaeological assessment, highlighting funerary customs, material culture and chronological sequences. They have both been fully analyzed bio-anthropologically, subjected to multi-isotopic measurements of tooth enamel, and were part of the recent Europe-wide Beaker Phenomenon ancient DNA project [3] in which context their sex, mitochondrial and Y-chromosome haplogroups, ancestry, and genetic kinship were established. Here we take the genomic analyses one step further to investigate kinship between the individuals in detail.

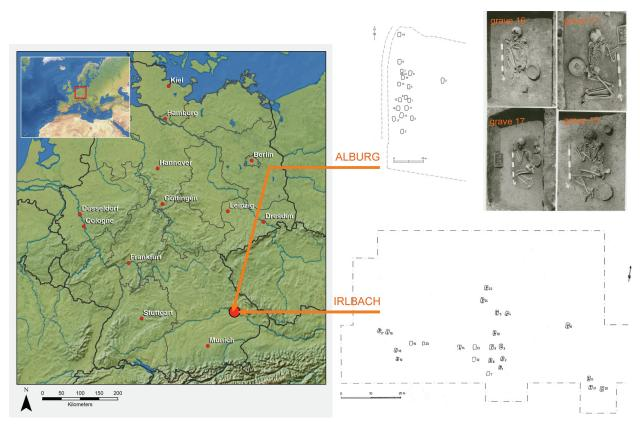


Fig 1. Location and plans of the two late Bell Beaker culture cemeteries of Irlbach and Alburg (Straubing, Bavaria, Germany); the graves nos. 11, 15, 16 and 17 from the Alburg cemetery are shown as examples.

Materials and methods

Archaeological background

The cemeteries of Alburg (Lerchenhaid-Spedition Häring, City of Straubing, Lower Bavaria, Germany) and Irlbach (County of Straubing-Bogen, Lower Bavaria, Germany) were excavated in rescue excavations, the one in 1982 by the State Heritage Office in Landshut and the other in 1987–89 by the county archaeologist of Straubing-Bogen, Karl Böhm [15, vol. 2: 64–65; 72–73; 3, SI_2: 37–41]. Grave documentations are deposited in the County Archaeology Office in Bogen and in the Bavarian State Office for Heritage in Regensburg, respectively. All finds from both cemeteries are in the Gäubodenmuseum in Straubing. Human remains are stored in the premises of the State Collection for Anthropology and Palaeoanatomy in Munich. 'No permits were required for the described study, which complied with all relevant regulations.' Both cemeteries, only being 17 kilometers apart from each other, have a similar location in that graves are dug into the löss soil cover of the lower terrace of the right Danube riverbank. Contemporary settlement sites, potentially belonging to these cemeteries, are unknown. Cultural attribution is based on archaeological criteria, such as grave goods and burial customs.

Bio-anthropological examinations of skeletons

Anthropological sex was established according to Brothwell's [16] pelvic measurements, as well as the scales (from one to five) of cranial sexing from White and Folkens [17]. In addition, where the above two methods were not possible, sex has been ascertained through metrics as

seen in Brothwell [16], Bass [18], and Chamberlain [19]. Age was established through epiphyseal fusion in Scheuer and Black [20], cranial suture closure (where possible) from Meindl and Lovejoy [21], dental development phases from White and Folkens [17], and dental attrition in Brothwell [16]. Non-metric traits were scored as present, absent, or not observable. Cranial and post-cranial non-metric traits were taken from Berry and Berry [22], Brothwell [16], Buikstra and Ubelaker [23], Mann, Hunt, and Lozanoff [24] and Hauser and De Stefano [25]. Metrics have been measured, or scored as absent, and stature estimations have been made, where possible, according to Trotter [26]. Preservation has been assessed on a scale of good, medium, or poor, and an approximation of percentage of remains present has been recorded. Surface erosion of the bones was assessed according to McKinley [27].

Strontium and oxygen isotope analyses

⁸⁷Sr/⁸⁶Sr isotope analysis of the Irlbach cemetery enamel samples were taken from previous publications [28, 29]; see for an overview also [30]. These publications also provide descriptions of the analytical methods and measurement precisions. A detailed list of the sampled teeth is provided on Table 1 here and on Fig 7 of [31]. Samples for Alburg cemetery's ⁸⁷Sr/⁸⁶Sr and both cemeteries' δ^{18} O isotope analysis were taken as follows. The enamel surface of an intact tooth was first cleaned using a dental burr and hand drill. Two wedges of enamel and dentine (ca. 0.5mm wide, 1mm deep) representing the complete growth axis of the enamel were removed using a flexible diamond impregnated dental disc. Any dentine adhering to the enamel sections was then removed using a dental burr, and the remaining enamel sample cleaned in an ultrasonic bath. For Sr isotope analysis, the whole enamel section was dissolved in 3ml 7N HNO₃. Any detritus was removed by centrifuging, and the supernatant was dried and redissolved in 3N HNO₃. An aliquot of this solution was removed, representing 3mg of solid enamel (containing approximately 100-300 ng of Sr), and made up to 0.5ml 3N HNO₃ to be loaded onto ion exchange columns. The strontium was separated using standard ion exchange chromatography using 70µl of Eichrom Sr spec resin (50–100 µm). Samples were loaded in to 0.5ml 3N HNO3 and washed with 4ml 3N HNO3. Strontium was eluted in 1.5ml MilliQ water. The elutant was dried down and loaded using a few μ l 10% HNO₃ onto rhenium filaments preconditioned with 1 µl TaCl₅ solution and 1 µl 10% H₃PO₄. All Alburg ⁸⁷Sr/⁸⁸Sr isotope ratios, and a few Irlbach teeth for cross-checking previous results, were measured on a ThermoFinnegan Triton Thermal Ionization Mass Spectrometer in the Department of Earth Sciences of the University of Bristol, UK. The data is corrected for mass fractionation using a ⁸⁶Sr/⁸⁸Sr value of 0.1194 and an exponential fractionation law. ⁸⁷Rb is subtracted using the measurement of ⁸⁵Rb and a ⁸⁵Rb/⁸⁷Rb value of 2.59265 [32]. Data is corrected to NBS 987 using a value of 0.710248. The typical precision for ⁸⁷Sr/⁸⁸Sr achieved for a tooth sample using this method is ± 0.00001 .

For oxygen isotope analysis of both cemeteries, the cleaned enamel sample was ground to a power in a hand mortar. The oxygen isotopes were taken from the structural carbonate fraction of tooth enamel ($\delta^{18}O_c$) and were measured relative to Pee Dee Belemnite (PDB) by Peter Ditchfield, Research Laboratory for Archaeology and the History of Art, University of Oxford, UK, on an Isoprime Dual-Inlet mass-spectrometer connected to a Gilson auto-sampler using Oxford standard carbonate procedures.

Ancient DNA analyses

We extracted DNA from four newly reported individuals from Alburg and Irlbach and generated double-stranded DNA libraries following the same protocols as in [3]. We also generated additional DNA libraries from 14 individuals included in [3]. All the libraries were subjected

Site	Grave	Osteo- logical sex	Genetic sex	Age group	Position	Arch period	⁸⁷ Sr/ ⁸⁶ Sr enamel	δ ¹⁸ O _c (‰)	mtDNA haplo	YDNA haplo
Irlbach	1	F	F	Adult	Right side	B1	C*) 0.71047		U5b2c	
							M1) 0,71001	-		
Irlbach	2	F	F	Young adult	Right side	B1		PM1) -4.297	X2c1	
Irlbach	3	М	М	Adult	Left side	B1	M1) 0.70955	M2) -5.031	T2b+152	R1b1a1a
Irlbach	4		F	Inf I	Right side	B1	M1) 0.70963	-4.242	H5a1	
Irlbach	5		F	Inf II	Right side	A2	M2*) 0.70950	PM1) -5.774	U5a1a2b	
Irlbach	6	F	F	Mature adult	Right side	B2	I*) 0.71241	M1) -5.837	H5a1	
Irlbach	7		undet	Inf I		B1	M1) 0.70956	I1) -5.130	T2g2	
Irlbach	8		М	Inf II	Left side	B1	M1*) 0.71006	-5.106	T2b+152	R1b1a1a2 (M269)
Irlbach	9	F	F	Mature adult	Right side	B1	M1) 0.70955	M2) -4.822	T2b+152	
Irlbach	10	М	М	Adult	Left side	A2	M1) 0.70931	M2) -5.302	K1a4b	R1b1a1a2a1a2b1 (M269)
Irlbach	11		М	Inf II	Left side	B1	PM2*) 0.71096	M2) -6.402	J1c+489+1598+3504 +12477+16188+16189	R1b1a1a2a1a2b1
Irlbach	12			Young adult	Left side?	B2				
[rlbach	13			Mature adult	Right side					
Irlbach	14	М	М	Adult	Left side	B1	M1) 0.70932	M2) -6.291	Tlal	R1b1a1a2
Irlbach	15			Juvenile		B1				
Irlbach	16	М	М	Adult	Left side	B2	M1) 0.71150	M3) -6.370	К1Ь1Ь1	R1b1a1a2
Irlbach	17	F	F	Mature adult	Left side "Rückenhocker"	B1		C) -5.272	W5	
Irlbach	18	М		Mature adult	Left side	B1		M) -6.383		
Irlbach	19		М	Inf I	Left side			M2) -6.374	U5a2a+16294	R1b
Irlbach	20	М	М	Adult	Left side	B2	M1) 0.70973	M3) -6.379	J1c	R1b1a1a2a1a2b1
Irlbach	21	F	undet	Juvenile	Right side	B2	I*) 0.71026 M1) 0,70991	M2) -6.133	HV6	
Irlbach	22	F	F	Adult	Right side	B1	M1) 0.70964	PM) -6.201	Tlal	
Irlbach	23									
rlbach					Right side					
Alburg			М	juvenile	Left side		C) 0.70936	-5.801	Hlela	R1b1a
Alburg	1		М	Adult	Left side		M2) 0.70951	-6.114	Hlela	R1b1a1a2a1a
Alburg			М	Adult	Left side		M3) 0.70986	-6.385	U4d1	R1b1a1a2a1a2b1
Alburg			F	Adult	Right side	B1	PM) 0.70986	-5.921	H1+10410+16193+16286	
Alburg										
Alburg			F	Adult	Right side	B2	I1) 0.70993	-5.255	H1+10410+16193+16286	

Table 1. Overview table of Irlbach and Alburg grave numbers, osteological and genetic sex, age group at death, burial position, archaeological dating/period, 87 Sr/ 86 Sr enamel values, δ^{18} O_c values, mtDNA haptotype and Y DNA haplogroup.

(Continued)

Site	Grave	Osteo- logical sex	Genetic sex	Age group	Position	Arch period	⁸⁷ Sr/ ⁸⁶ Sr enamel	δ ¹⁸ O _c (‰)	mtDNA haplo	YDNA haplo
Alburg	7		undet	Inf II	Left side	B1	M1) 0.70981	-5.119	H1+10410+16193+16286	
Alburg	8		undet	Adult	Right side	B1	PM) 0.7107	-5.236	H+16129	
Alburg	9		F	Adult	Right side	A2	M3) 0.71067	-6.167	T2f	
Alburg	10a		undet	Inf I		B1		M1) -5.693	V	
Alburg	10b			Inf I		B1				
Alburg	11		М	Juvenile	Left side	B1	M1) 0.70981	-6.110	H+16129	R1b1a1a2
Alburg	12		М	Inf II	Left side	B1	M1) 0.70952	-4.896	T2f	R1b1a1a2a1a2b1
Alburg	13		М	Adult	Left side	A2		PM) -5.287	Hlela	R1b1a1a2a1a2
Alburg	14		F	juvenile/ Adult	Left side	B1	M) 0.70956	-5.373	U5b3	
Alburg	15		F	Adult	Right side	A2	M1) 0.71014	-6.232	H10e	
Alburg	16		F	Adult	Right side	A2	PM) 0.7174	-5.733	I3a	
Alburg	17		undet	Adult	Right side	B2	C) 0.70925	-4.651	H1+10410+16193+16286	
Alburg	18				Cremation					

Table 1. (Continued)

See <u>S1 Table</u> for full details and list of abbreviatons.

https://doi.org/10.1371/journal.pone.0241278.t001

to a partial uracil-DNA-glycosylase (UDG-half) treatment to reduce the effects of post-mortem cytosine deamination [33]. Libraries were captured with probes overlapping 1,233,013 SNPs ('1240k capture') and the mitochondrial genome [2, 34], and sequenced on Illumina Next-Seq500 instrument with 2x76 cycles and 2x7 cycles to allow the indices to be read. Sequencing reads were processed bioinformatically as in [3]. For the four newly reported samples mito-chondrial haplotypes were called using Haplogrep2 [35]. For the 14 individuals with additional libraries, new sequencing data were merged with data from [3], and Y-chromosome calls from [3] were updated accordingly (Table 1).

We identified genetic sex based on the ratio of Y chromosome to sum of X and Y chromosome sequences [36] and relatedness coefficients using the method in [37] with base nucleotide mismatch rate of 0.127. For Principal Component Analysis (PCA), a random allele was sampled for each ancient individual at each of the 591,642 SNP positions included in the analysis, removing the first and last two nucleotides of the sequences to avoid the effects of DNA damage. Principal components were computed on 989 present-day West Eurasians genotyped on the Human Origins Array, using the 'smartpca' program in EIGENSOFT [38]. Individuals from Alburg and Irlbach, as well as other previously published ancient individuals [1, 3, 39– 44] from relevant populations, were projected onto the components computed on the presentday individuals with lsqproject:YES and shrinkmode:YES.

Results

Archaeology and bio-anthropology

The 24 graves make Irlbach the largest Bell Beaker culture cemetery in South Germany discovered to date. However most graves have been damaged by ploughing, and likely several more were completely destroyed prior to the excavations. The cemetery might originally have included \sim 30 graves, arranged in three west to east groups, on an overall area of \sim 60 (W-E) x 30 (N-S) m. Of these groups, the western part yields six, the central part 14, and the eastern

part three graves plus one more isolated grave (IRL 6). The Alburg graveyard, in contrast, is perfectly preserved and appears denser in its occupation with 18 graves covering an area of ~10 x 30 m. Almost all graves, with grave pits sized up to 1,4 x 0,8 m, are laying in long rows, oriented north-south. Only grave ALB 5 is off one of these rows, and it could not be established whether this really belongs to the cemetery.

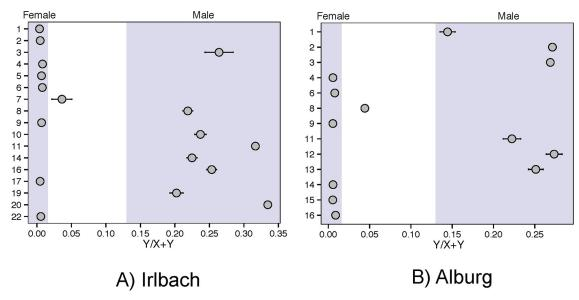
Out of the 41 graves that it has been possible to document, all are individual inhumation graves in often quite shallow burial pits, mainly orientated north-south, and often arranged in lines of graves or clustered together. Exceptions are grave ALB 18 which is a cremation; ALB 10 yielding two infant I (0–7 years) children (maybe neonate twins); and IRL 2 of a 'young adult' woman and an infant I child. Most burials are furnished with pottery, predominantly one or two cups and/or plate/bowl with six graves from Irlbach having single animal bones as remains of original food offerings in the latter. Only ALB 9 had a decorated beaker vessel, of the type that gives its name to the Bell Beaker complex. Beyond ceramics, male graves contained occasional flint arrowheads, deer teeth, and decorated tusk/bone pendants usually associated with hunting (four men in Irlbach and one, ALB 3, in Alburg). Female graves contained a series of small V-bored bone/antler buttons. While three burials in Irlbach contained only a few, the Alburg cemetery stands out due to six graves yielding many, amongst these 29 pieces in grave 6 alone and 22 pieces in grave 15, here laid out "in a U-formed line from the clavicle to the lower departure of the sternum and then upwards again to the other clavicle", most of them with the perforated side facing upward. Both sexes show few signs of social differentiation based on the presence of prestige objects; there is only one small copper dagger but no wristguards, or artefacts made of gold, silver or amber, which could otherwise be linked with status.

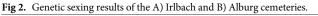
The material culture forms the basis of a chronological sequencing of the burials in which characteristic groups of equipment and pottery lead to the definition of the relative phases A2b, B1 and B2, each likely comprising a few generations [15, 45]. Both cemeteries show a similar sequence, spanning from phase A2b to B2, with most of the graves in phase B1. In archaeological terms, they may therefore be regarded as mostly contemporary, with the graves IRL 5 and IRL 10 being the earliest in Irlbach. The four graves of the eastern grave group (IRL 6, IRL 11, IRL 20 and IRL 21) are the latest interred, also representing the latest Bell Beaker stage in Bavaria.

In Alburg, graves ALB 18, ALB 9, ALB 13, ALB 16 and ALB 2 are the earliest and arranged in an initial north-south orientated line of burials. Grave ALB 6 and ALB 17 are seemingly the latest. Both cemeteries were in use for a period of more than ~100 years. To secure the chronology, four radiocarbon datings were performed. Despite long 2σ -calibration spans in the second half of the third millennium due to wiggles in the calibration curve, these generally support a date of ~2300–2150 BC, consistent with other middle to late Bell Beaker cemeteries in Bavaria, but are too few and imprecise to improve the estimates of the use-life of the cemeteries beyond the relative dating based on material culture and genetics.

Southern German Bell Beaker culture people practiced a gender differentiated burial custom in which almost all females lay crouched on their right sides, with heads to the south, and most male individuals lay on their left with heads to the north (examples are shown in Fig 1). Both bio-anthropological and genetic sexing (Fig 2) confirms a broad adherence to this custom. In each cemetery we however find exceptions: Grave IRL 17, disturbed by ploughing, is that of a mature woman whose legs probably lay on the wrong side (the left instead of the right); moreover she might even have been positioned supine with flexed legs. ALB 14 turned out to be genetically female despite having a male body position. Her equipment of a bowl and two cups is also rather typical for women. Both graves do not show any other irregularity.

Sexes are well balanced in both cemeteries: Irlbach includes 11 females and nine males, while Alburg contains seven females and eight males. In Irlbach, 14 individuals reached





adulthood (six men and seven women, with one of unknown sex) and in Alburg ten (three men and seven women). Irlbach has seven infant I (0–7 years) and II (7–14 years) burials (at least two girls and three boys), and two juveniles (one girl, IRL 21; the other of unknown sex). Alburg has five infant I and II burials, two boys and at least one girl, but likewise only two juveniles (both boys). Children of the infant age group are thus underrepresented in what one would expect for pre-industrial societies with high child mortality [46, 47]. This suggests that the communities practiced a social system that selected children to be allowed a proper burial in the communal cemeteries. Such a system may also have been in place for adolescents as the Figure for both cemeteries combined seems unbalanced, favoring boys for burial (seven versus four girls).

The burials in both cemeteries have given no anthropological evidence for the causes of death. There are only few pathologies, minimal evidence for malnutrition, and only one case of interpersonal violence, represented by the man in IRL 14. He displays a remodeled right radius and ulna break just above their distal joint surfaces. Being well above average stature and one of the tallest men in the series, he is also the only individual in both cemeteries having a copper dagger, originally placed at the right radius/ulna. Another copper object may have originally been given to grave IRL 22, however it was removed already in antiquity. Grave IRL 20 was also intentionally disturbed.

The non-metric trait of a *septal aperture*, the incomplete fusion of the distal joint surface of the humerus, is displayed in the skeletons from IRL 3, IRL 14, IRL 21 and IRL 22, consisting of two men and two women, one of whom is a juvenile, 15–16 years old. This trait is represented with only 6% in today's general population [48]. Compared to the altogether nine individuals with at least one fused distal joint surface of the humerus in the collection, it is disproportion-ally represented in the Irlbach skeletal series. It is probable that the number of these traits found in Irlbach is a result of hereditary inheritance and thus kinship.

Ancient DNA

We possess genetic data for 18 graves from Irlbach and 16 graves from Alburg (Table 1). This set can be divided into 1) Y-chromosome haplogroups; 2) Mitochondrial DNA (mtDNA)

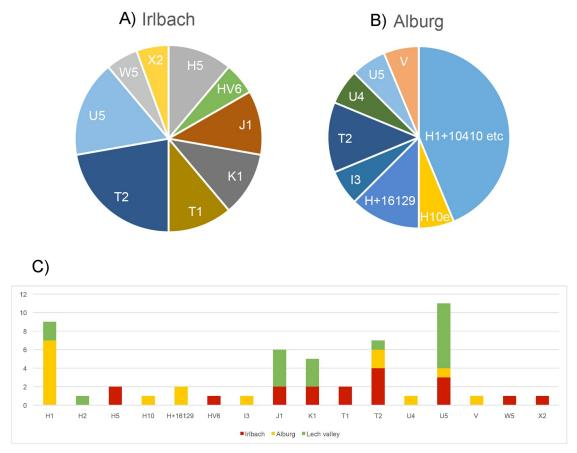
haplotypes; and 3) Hundreds of thousands of autosomal markers allowing high-resolution ancestry inferences and kinship analysis. Four individuals (three from Alburg and one from Irlbach) with only mtDNA information are newly reported in this study, and we generated additional DNA libraries on 14 individuals (S1 Table) reported in a recent study [3]. The new data are released on the Reich laboratory website as well as at the European Nucleotide Archive at accession number PRJEB37093.

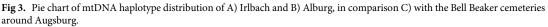
All the Bell Beaker male burials with sufficient data in our two cemeteries belong to a single Y-chromosome lineage, R1b-M269, which is the major lineage associated with the arrival of Steppe ancestry in western Europe after 2500 BC. In the preceding and partly contemporary Corded Ware populations of central Europe, another Y-haplogroup dominated, R1a, although R1b also occurs albeit in small numbers [1]. For individuals for whom we can determine the R1b-M269 subtype, we found that all had the derived allele for the R1b-S116/P312 polymorphism, which defines the dominant subtype in central and western Europe today [3]. This represents an extraordinary uniformity along the male line, practically linking all men in both cemeteries and in fact the vast majority of Central European Bell Beaker culture men who are also R1b-S116/P312 positive [3]. However, given that this lineage likely arose several centuries earlier, this uniformity does not necessarily imply a very close paternal relationship between the males, neither of these two communities, nor of Central European Bell Beaker men as a whole.

In stark contrast to the patterns of Y chromosome variation, the 18 individuals in the Irlbach graves have 14 different mitochondrial haplotypes and the 16 individuals in Alburg still share nine, showing an extreme diversity of maternal lines (Fig 3A and 3B). This suggests the possibility of widespread, probably institutionalised, exogamic marriage pattern incorporating for generations women from various backgrounds into burial communities and netting them together in extended kin-groups. Interestingly, none of the haplotypes is shared between our two cemeteries. This speaks for our two burial groups belonging to two different wider kingroups despite their spatial proximity. Compared to the only other contemporary set recently made available [13], i.e. three Bell Beaker culture burial groups and two single graves around Augsburg, ca 200 kilometers away, with their 16 different haplotypes out of 19 positively tested burials, both Augsburg and Irlbach show a similar mitochrondrial diversity, while it is lower at Alburg (Fig 3C).

The genome-wide ancestry of 16 individuals from Irlbach and 13 from Alburg is illustrated in a principal component analysis (PCA) projecting the ancient samples onto the genetic variation in a set of west Eurasian present-day populations (grey dots), with previously published (pale yellow) ancient samples (Fig 4). The results show that individuals from both cemeteries ranged along the cline determined by Bronze Age Steppe and European Neolithic ancestries, with IRL 9, IRL 10 and IRL 16, and ALB 14 and ALB 16 having closer affinity to Steppe/ Corded Ware populations, while IRL 4 and IRL 14, and ALB 4, ALB 6, ALB 9, and ALB 12 are more leaning towards much earlier established (= pre-Yamnaya) European Early and Middle Neolithic farmers. This picture is basically identical to the later situation around Augsburg [14].

Using genome-wide data, we determined intra-group kinship (Fig 5), identifying 1stdegree-relationships among individuals from the IRL 3–8–9, IRL 11–20 and IRL 14–22, as well as ALB 4–6, ALB 9–12, ALB 2–13, and likely ALB 1–2 and ALB 1–13. In combination with sex/age information, grave location and position in the chronological sequence (older/younger), further conclusions can be drawn: IRL 3, IRL 8 and IRL 9 lay in the center of the cemetery and are likely earlier than IRL 11, IRL 14, IRL 20 and IRL 22. IRL 8 and IRL 9 are either siblings or mother (died aged 50+) and juvenile son (died aged 10–11). The adult man (died aged 30–40) in IRL 3 is also a 1st-degree relative of the individuals in IRL 8 and IRL 9. As they share





the same mitochondrial haplotype, individuals in these three graves, placed next to each other, are likely those of a mother and her two male children. Less likely seems the combination of two brothers and their sister. IRL 20 is the father of IRL 11, who is a juvenile boy with a different mtDNA haplotype. IRL 14, an adult man aged 40–45 years at death, is either a sibling or the son of the adult woman IRL 22, passed away at age 24–25.

ALB 4 is likely the mother of the woman in ALB 6. The adult woman in ALB 9 is the mother of the male child ALB 12. ALB 2 and ALB 13, both adult men at death, are brothers as they share the same haplotype of H1e1a. This haplotype is also shared by ALB 1, a juvenile boy buried without pottery like ALB 2, and located slightly offset in between 2 and 13. He also shares a high kinship coefficient with both other brothers. A scenario that best fits these relationships, and is consistent with the temporal succession of burials, would see the individuals in ALB 1–2–13 being first generation brothers.

We also detected 2nd and 3rd-degree-relationships and more distant kinship. In Irlbach these are 2nd-degree kin pairs in IRL 14–20 and IRL 20–22 and 3rd-degree kin pairs in IRL 11–14 and IRL 11–22. This link shows that all four graves are closely related, consistent with the phenotype of septal aperture of their humeri, with the most likely scenario being that the individual IRL 20 is not only the father of IRL 11 but also the nephew of both the adult woman in IRL 22 and the adult man in IRL 14. Despite sharing the same mitochondrial H5a1 haplo-type with an exact match, IRL 4 and IRL 6 are not first or 2nd-degree relatives, but they could be 3rd-degree relatives. IRL 1–2–4–5 are likely 3rd-degree relatives, with the exception of IRL

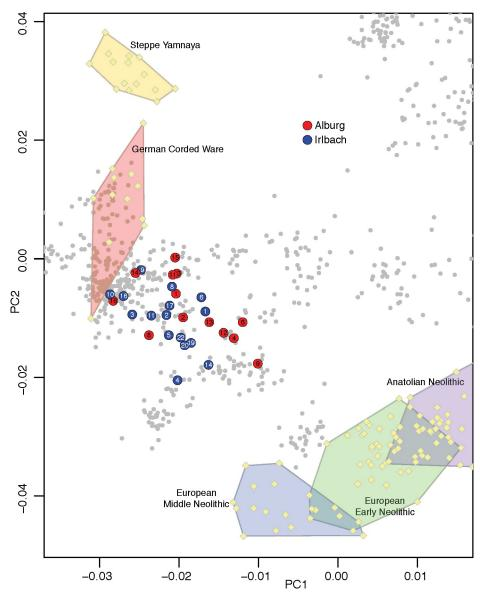
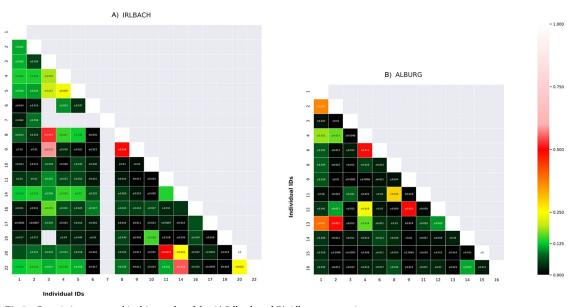


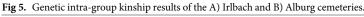
Fig 4. Principal Component Analysis using ~600000 autosomal genetic markers on 990 present-day West Eurasians (shown as grey circles). Ancient individuals are projected onto the first two principal components computed on the present-day individuals, to avoid the effects of ancient DNA damage.

4–5 who are more likely 2nd-degree relatives. IRL 1, IRL 2, IRL 4, and IRL 5 are also 3rddegree or more distant relatives of IRL 14–22–11–20. Finally, brothers IRL 3–8 are likely 3rddegree or more distant relatives of IRL 1–2–4–5–14–22–11–20.

In Alburg, ALB 4–12 are 2nd-degree relatives and ALB 8–11 sharing the same mtDNA H +16129 haplotype are likely also 2nd-degree kin. The likely brothers in the ALB 1–2–13 are equally related to ALB 4 as 2nd/3rd-degree kin, with one possibility being niece and paternal uncle relationships. ALB 1–2–13 are also 3rd-degree relatives of ALB 12. ALB 14–16 are likely 3rd-degree relatives. Finally, ALB 7 and ALB 17 (both with only mtDNA data) share the same mtDNA haplotype (H1+10410+16193+16286) with ALB 4–6, suggesting a close maternal relationship.

KINSHIP COEFFICIENTS OF PAIRS OF INDIVIDUALS





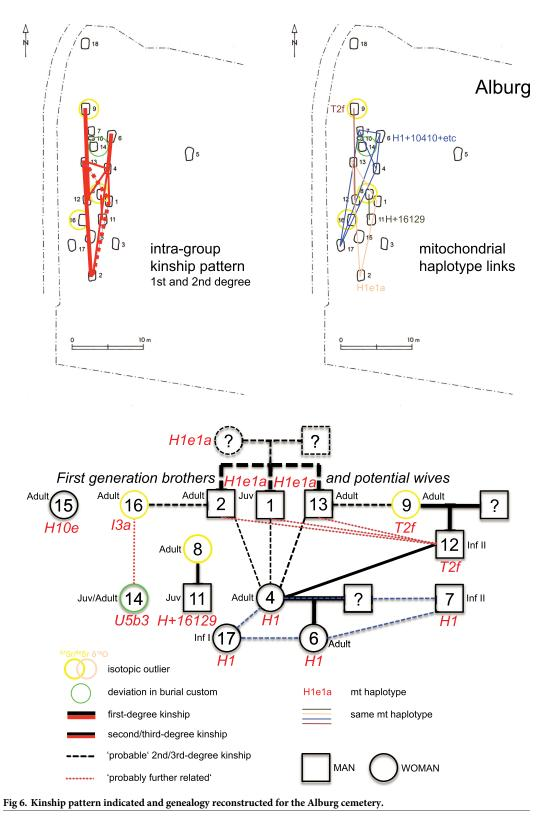
https://doi.org/10.1371/journal.pone.0241278.g005

The adult woman in ALB 4 could then be the daughter of an unsampled brother of ALB 1–2–13. Given that grave ALB 4 is related with the male child in ALB 12 but not with his mother ALB 9, ALB 4 would be the paternal aunt/niece of ALB 12. While we cannot see her parents amongst the burials, this woman ALB 4 appears like the kinship 'hinge' for the first two and the last generation(s), her own daughter being in ALB 6 and her infant children or grandchildren perhaps in ALB 7 and ALB 17.

These genetic connections make it likely that we have close-knit kin-groups in both cemeteries, with the 10 adult individuals in Alburg (Fig 6) forming a single nuclear family over several generations, likely ~four to five. In Irlbach (Fig 7), the six individuals of the western burial group seem unrelated to each other and to the central group within the limits of our sampling and resolution. One can therefore estimate the existence of one, more extended family group as the eastern three burials of Irlbach, and the isolated IRL 6, are genetically linked to the main group. The duration of use of the cemetery as a burial place might also encompass ~five to six generations however this remains difficult to calculate due to the mentioned destruction due to ploughing.

Isotopes

We also studied isotopic ⁸⁷Sr/⁸⁶Sr and δ^{18} O data from tooth enamel of a total of 35 graves in the two cemeteries (19 from Irlbach: 17x ⁸⁷Sr/⁸⁶Sr and 18x δ^{18} O; 16 from Alburg: 14x ⁸⁷Sr/⁸⁶Sr and 16x δ^{18} O; for the graves IRL 1 and IRL 21 we additionally have ⁸⁷Sr/⁸⁶Sr measurements from two different teeth; Fig 8). Previous studies characterized the local values of the biologically available ⁸⁷Sr/⁸⁶Sr for both cemeteries, located in the loess soil covered lower terraces of the right Danube bank, to be around 0.709–0.710 [28–30]. Including some margins, this makes ALB 8, ALB 9 and ALB 16 and IRL 6, IRL 11 and IRL 16 ⁸⁷Sr/⁸⁶Sr outliers, i.e. nonlocals [49]. Compared to the Bell Beaker culture burials around Augsburg, the ratio of



https://doi.org/10.1371/journal.pone.0241278.g006

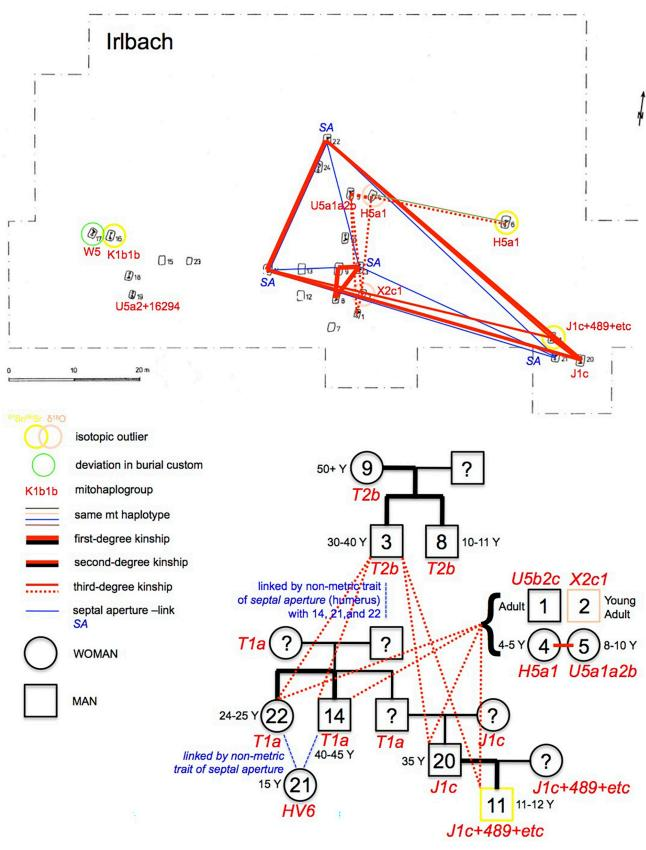


Fig 7. Kinship pattern indicated and genealogy reconstructed for the Irlbach cemetery.

https://doi.org/10.1371/journal.pone.0241278.g007

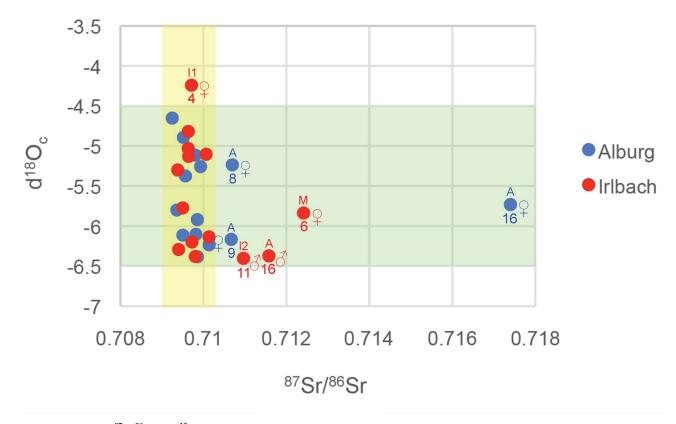


Fig 8. Scatter plot of ⁸⁷Sr/⁸⁶Sr and $\delta^{18}O_c$ isotope ratios of the individuals of the Irlbach and Alburg cemeteries. Outlier graves are numbered (below the datapoint) and sex and age at death (above the datapoint) are indicated. The yellow background represents the local range of the ⁸⁷Sr/⁸⁶Sr ratio, the green background that of $\delta^{18}O_c$. Typical ⁸⁷Sr/⁸⁶Sr errors are 0.00001. Note that the $\delta^{18}O_c$ outlier of IRL 2 is not shown in this graph as we could not get a ⁸⁷Sr/⁸⁶Sr ratio value for this young adult woman.

⁸⁷Sr/⁸⁶Sr values comparing non-locals to locals are nearly identical (here: 1:4.83; Augsburg: 1:4.5; [13]). Of these, only the origin of ALB 16 can be geographically pinpointed due to the highly radiogenic geological background of the value 0.71740, one of the highest ever measured from Southern German samples. Its closest match is to be found just across the Danube river on the palaeozoic rocks of the *Bayerischer Wald*, the mountainous range between Bavaria and the Czech Republic. However, other more distant locations are also possible. While all Irlbach ⁸⁷Sr/⁸⁶Sr outliers have different values, thus likely coming from diverse geographical backgrounds, the isotopic ratios of the individuals in ALB 8 and ALB 9 are very similar, making it possible that both women, however separated by likely one or two generations, were coming from the same region and potentially community.

 $\delta^{18}O_c$ oxygen isotope data were measured in tooth enamel in structural carbonate, ‰ relative to Vienna Pee Dee Belemnite (VPDB). Local southeast Bavarian $\delta^{18}O_c$ values fall into the range of -4.6 to -6.4 (= 15.0 to 17.5 when equated to $\delta^{18}O_p$: see [13] in which the equation proposed by [50] is used). Even if one takes the variety of sampled teeth, and therefore different weaning effects into account, two groups can be discerned in our dataset. One has -4.6 to -5.4 and the other -5.75 to -6.4 values. In each group, burials from both cemeteries, both sexes, and all phases of the chronological sequence are represented. $\delta^{18}O_c$ outliers are found in IRL 2, the young adult woman of this double woman-child inhumation, and IRL 4, an infant girl aged 4–5 at death, with similar $\delta^{18}O_c$ values of -4.297 and—4.242, respectively. We are not able to pinpoint the likely geographical origins of the two $\delta^{18}O_c$ outliers, because the $\delta^{18}O$ rainwater/

drinking water system is not sensible enough on such a regional level. Generally, high $\delta^{18}O_c$ values speak for a more maritime influence, i.e. regions to the west and north.

Combined, eight individuals can be regarded as isotopic outliers. These represent six females (IRL 2; IRL 4; IRL 6; ALB 8; ALB 9; ALB 16) and two males (IRL 11; IRL 16). Six are adults, among which is the only man of IRL 16 from the western group. Two are children, the mentioned girl of IRL 4 and a juvenile boy, died aged 11–12, of IRL 11. None of these burials is a combined 87 Sr/ 86 Sr and δ^{18} O outlier. Again, the figures comparing non-locals to locals in Irlbach and Alburg match very well conclusions drawn from the Bell Beaker burials of the Augsburg region [13, 14] and other burial grounds in South Germany [31], consistent with two patrilocal and exogamic communities.

A more complex picture of the non-locals emerges when combining the information from archaeology, anthropology and genetics. In Alburg, two of the three isotopic outlier women belong to the first phase of the cemetery use and are buried next to the first generation brothers. However it is difficult to establish their exact relationship and how they may have been coupled due to the caveat of apparently missing family members, notably adult men (overall only three adult men versus seven women). Importantly, ALB 9, the burial with the only decorated beaker vessel in both cemeteries, appears in the PCA to be the sample with the least Steppe/Corded Ware ancestry of both cemeteries, leaning to the direction of pre-Yamnaya Neolithic populations. The burial in nearby ALB 12 is her locally born son, passed away at age 7–14. However his father is not among the adult males we have kinship information for, although the boy is a 3rd- degree relative, much more likely a first cousin than a great grand-child, to the three brothers.

ALB 16, as said likely coming from across the Danube from the *Bayerischer Wald* region, yields the rare mitochondrial haplotype I3a and is, in contrast, among the samples with highest Steppe/Corded Ware-related ancestry from both cemeteries. In ALB 14, she has a 3rd-degree relative too, the woman placed in the grave on the body side normally reserved for men who died in juvenile/early adult age. However, ALB 14 is not at all related to one of the three brothers buried next to ALB 16, i.e. ALB 2. They are therefore unlikely a couple unless one sees ALB 14 as another first cousin of ALB 16 and like her coming from the outside and the same family group but integrated into the Alburg community perhaps a generation later. For this conclusion could speak the fact that she shares an equally high Steppe/Corded Ware-related ancestry.

ALB 8, finally, is an adult woman who has entered the group perhaps in the second or third generation. She is 2nd-degree relative to and shares the same mitochondrial haplotype H +16129 with the juvenile boy in nearby ALB 11 and might therefore well have been his grand-mother or maternal aunt. Again, we do not see the boy's father in our records.

In Irlbach, one δ^{18} O outlier is IRL 2, the young adult woman in the only double womanchild inhumation. She arrives during the middle occupation phase of the cemetery and brings in the exotic mitochrondrial haplotype X2c1. In contrast, all three ⁸⁷Sr/⁸⁶Sr outliers belong to the last phase of the cemetery. This could point to the arrival event of new people at this time. Here, IRL 6 is the grave of a mature (died aged 45) woman. While given an isolated place in the cemetery, she shares the same mitochondrial haplotype H5a1 and could be 3rd-degree relative with the girl IRL 4, who is one of two δ^{18} O outliers.

IRL 16, an adult man, is the only outlier in the west group. He belongs to the graves with highest Steppe/Corded Ware ancestry in the PCA, and lies immediately next to the mature woman IRL 17 who, in turn, has the rare mitochondrial haplotype W5 and is the only burial of this cemetery having a deviation from the strict burial customs. They could well have been an immigrant couple but seemingly unrelated to other members of the western and central burial group. Other potential man-woman couples in this cemetery, buried next to each other however seemingly genetically unrelated, could be IRL 3 (σ) and 2 (φ) and IRL 14 (σ) and 13 (φ).

IRL 11, the juvenile son having died aged 11–12 of the neighboring adult man IRL 20, and grand-nephew of IRL 14 and IRL 22, is also an isotopic outlier. The two form a small isolated group in the east with a third burial, IRL 21, a 15 years old girl with the mitochondrial haplo-type HV6, attested only in her, and being the only girl of a marriageable age in both cemeteries. While we unfortunately have no kinship data for her, she possesses the non-metric trait of a *septal aperture* of her humerus, potentially linking her epi-genetically to the IRL 14 and IRL 22 and thus perhaps making her a relative too. All three are roughly contemporary, and may well reflect another immigrant group, with the girl showing varying isotopic values in the measured first molar and incisor teeth, and perhaps to be married into the local community. However it is only the boy who has a clear non-local isotopic signal, different from that of his father. One possible scenario consistent with this is that his father, originally born and raised here, lived away for a while in an isotopically different environment, where his son was born and spend his youth until they returned together. Taking the multiple local relationship of his father and the possibility that he never left his group, another scenario could see the boy as a foster child, given away to a relative at an early age and returning as a juvenile shortly before passing away.

Synthesis: Expansionist kinship institutions

Principles of social organization. By combining the various sciences, and applying them to the 42 graves of our two late Bell Beaker culture cemeteries, we propose a model characterized by six social principles:

1) The basic kinship units are nuclear families. By this we simply imply a small family group rather than an extended family group. Nuclear families may be organized in different ways, as testified in anthropological literature [51]. Marriage may also take different forms and we understand it here in its broadest sense as a social institution of interpersonal relationship, mostly also sexual, and sanctioned by society. Examples of seemingly genetically unrelated men and women, buried next to each other in the Irlbach cemetery, may give a hint on the fundamental role in life and death of this institution for the Bell Beaker society. Here we use the anthropological classifications of exogamy, patrilineal and patrilocal residence, to interpret our evidence. However the literature on kinship systems is vast, and archaeology is yet to take onboard a deeper understanding of how to apply kinship and marriage systems in prehistory. We adhere to a research tradition that considers marriage and kinship patterns as closely related to the political and economic organization of society, and thus to the reproduction of power structures [52–54]. Even if there exist strong normative traditions such practices are always negotiable, and may thus change over time. Mary Helms demonstrates in her book 'Access to Origins' how kinship strategies and ancestors can be used to make claim to origins and thus enable hierarchies [55]. A recent global study of the Omaha kinship terminology demonstrates a strong correlation with patrilineal descent groups [56]. This can also be demonstrated in linguistic terminology, as we show in this paper. Alburg started out with two brothers and their likely wives (a possible third brother died as teenager), which over time merged, at least genetically, into one lineage. In Irlbach we also have a family lineage as the western group is heterogeneous and unrelated to the rest. We can follow them over four to six generations, despite missing some of their members in our records, particularly adult males in the case of Alburg. Based on age distribution, these families comprised parents, some of their children of various ages, and occasionally a member of the grandparent generation. In this sense, our nuclear families are identical to those described in the Eulau (Germany) massacre, belonging culturally to the Corded Ware and being ~400 years older [12]. They are also identical to those highlighted for the subsequent Early Bronze Age around Augsburg, mostly being 200+ years later [14].

2) These nuclear family groups are based on patriarchal, patrilinear and patrilocal residency lines (Fig 9A and 9B). This is exemplified by the brothers (ALB 1, ALB 12 and ALB 13) who are likely to be founders of the Alburg cemetery. It is also evident from the observed Y-chromosome homogeneity and the isotopic gender bias, as in Eulau and around Augsburg. It is further supported by the selective favoring of male child and juvenile burials (5 boys versus 3 girls; 2 juvenile boys versus 1 juvenile girl) although these Figs might be incomplete due to not having sex identifications for all 16 non-adults in the two cemeteries. It is however also observed in other South German Bell Beaker and Early Bronze Age cemeteries [14, 45]. The case of the adult woman in ALB 4 also demonstrates the important role local women of kin can have in such nuclear family groups. She is 2nd/3rd-degree relative of the three brothers, probably a grandchild/niece or great grandchild, in turn the mother of ALB 6 and in close maternal relationship with the later ALB 7 and ALB 17, thus standing in-between the generations. However due to her parent generation missing, we cannot estimate if they, or she, had spent some time away from her group.

3) The marriage system is based on female exogamy and likely monogamous. This is supported by the isotopic evidence and the equal number of male and female burials in both cemeteries, of adult men and women in Irlbach, and of missing half-siblings in our genetic records. It is also supported by the variety of mitochondrial haplotypes (Fig 3), being brought in over generations by women from various regional backgrounds. The genetic backgrounds of Irlbach and Alburg can also be quite diverse in terms of genetic lineages as shown by some exotic haplotypes and varying degrees of ancestry. Women thus came from both predominantly 'Early/Middle Neolithic' genetic backgrounds and predominantly 'Steppe/Corded Ware' genetic backgrounds. At this time, they were all part of Bell Beaker culture communities. Some individuals, or groups, might even originate from down the Danube river in what is now Hungary where a higher 'Neolithic' genetic imprint is maintained [1, 31]. This Danube river link, more than any Únětice territory speculation, may also play a role in the increasing 'Anatolian farmer-related ancestry' from Bell Beaker to Early to Middle Bronze Age periods observed around Augsburg [14].

4) The inheritance system is likely based on male primogeniture. Not only are children Figs far too low in what one would expect in a prehistoric society, children are also differentially represented in burials according to age and sex/gender; the slight female deficit for infant I/II children could speak for selection and so does the juvenile gender bias for favoring boys, even if young girls could have been given away as wives. The only teenage girl in both cemeteries is likely of non-local origin, she exhibits a unique mitochondrial haplotype, and could thus be an example of a married-in girl who passed away however young at the age of 15. The possible foster boy buried next to her in IRL 11 also fits well into such a system of giving promising sons into the hands of close relatives. The practice is also observed around Augsburg in three male adults showing distinct isotopic changes in M1 and M3 teeth, resulting from seemingly having spent some time in a geological different environment before returning to their birthplace [14]. In combination with our evidence of patriarchy, patrilinearity, patrilocality, and exogamy, this likely speaks for an inheritance system along the male line and the importance of primogeniture. The latter is supported by child burials with prestigious weaponry sets, providing them with the inherited (as opposed to achieved) status of a Bell Beaker culture hunter/ warrior [45, 57].

5) Nuclear families likely formed independent households. However the question arises whether the buried family members and/or household leaders were sufficient to sustain stable households for ~100 years, as in our cases, without having other individuals, non-family members or distant relatives, to support their households but being devoid of rights of a burial. Thus, the unequal distribution of prestige goods and hunter/warrior status in other not only

A)

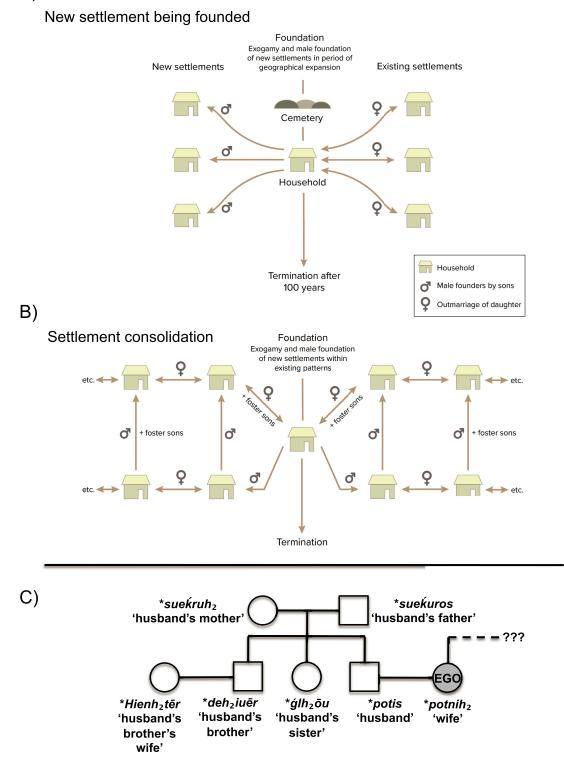


Fig 9. Social institutions as a model: 9A: Exogamy and male foundation of new settlements within existing patterns. 9B: Exogamy and male foundation of new settlements in period of geographical expansion. 9C: Kinship diagram of the reconstructable Proto-Indo-European terms for relatives of the marital partners. The wealth of words for relatives on the husband's side versus the absence of those on the wife's side is consistent with a system of patrilocal exogamy.

https://doi.org/10.1371/journal.pone.0241278.g009

nearby cemeteries [45: 347–352, 58] speaks for hierarchies, ergo social inequalities, within families/households, rendering unfree and low status family members ritually invisible, in contrast to the subsequent Early Bronze Age cemeteries around Augsburg [14] and the Únětice Culture [59].

6) Families/households formed alliances through kinship and theobserved exogamic practices and foster children further forged such alliances, likely linking families into clans. Alliances were thus regional rather than closely local, and they could have formed larger political and ethnic entities to be mobilized in periods of unrest, or during periods of expansion (Fig 9B). This pattern is not confined to South Germany as demonstrated by another, roughly contemporary kinship group, from the Salisbury Plain near Stonehenge in England. Here, father (I2457; 2480-2031 calBCE, 3890±30 BP, SUERC-36210; and 2200-2031 calBCE, 3717±28 BP, SUERC-69975; this individual was dated twice, with divergent radiocarbon results. Now, with additional aDNA information on father-daughter kinship, we can conclude that SUERC-69975 is statistically the more probable date.) and biological daughter (I2600; 2140–1940 calBCE, 3646±27 BP, SUERC-43374) are buried in the two different cemeteries of Amesbury Down (grave 13382; 'adult male') and Porton Down (grave 5108, 'subadult female' with a neonate), respectively, being 6.5 kilometers apart. Two further 3rd/4th-degree male relatives of the couple are, further on, buried next to the father's grave in Amesbury Down (I2566; grave 13385; 2210-2030 calBCE, 3734±25 BP, NZA-32490; 'adult male' with a long-necked beaker) and in Wilsford Down (I6777; parish of Wilsford-cum-Lake, barrow G54; a radiocarbon date is not available however seemingly richly equipped burial of a '17-25-year-old male' belonging to an early Beaker phase), the latter being 3.3 kilometers away and likely a direct ancestor, while Amesbury Down, grave 13385 could be a cousin of the father/daughter couple [3]. However, no such links seem to exist between our two burial communities, as they neither share kinship, nor mitochondrial haplotypes. This picture seemingly continues into the Early Bronze Age, as shown around Augsburg [14]. There is also no exact mitochondrial match with other burials from Bavaria so far. The closest haplotypes are E09613 (haplotype H1+10410+16193) from grave 3 (feature no. 168) of the Hugo-Eckener-Straße cemetery in Augsburg, a non-local adult female, with ALB 4, ALB 6, ALB 7 and ALB 17 who share the H1+10410+16193+16286 haplotype. These haplotypes are separated by only one mutation. However their split can already have happened several generations before [13, S1 Dateset, Table 2].

Discussion

We shall now situate our results within an interpretative framework of comparative anthropology and the linguistic reconstruction of Indo-European kinship systems and institutions [60, 61].

Recent research comparing patrilocal and matrilocal marriage system in traditional societies on the eastern Indonesian islands of Sumba and Timor demonstrated that these two institutions had different consequences for both language dominance and genetic dominance. The results were summarized as follows: "When multiple languages are present in a region and postmarital residence rules encourage sustained directional movement between speech communities, then languages should be channeled along uniparental lines.... Over time, these kinship systems shaped their gene and language phylogenies" [62]. Consequently, women marrying into patrilocal communities were forced to adopt their husband's language. Such a situation could well resemble third millennium BC Europe. If Indo-European speakers were the ones to introduce a system of patrilocal exogamy, women from one or multiple originally non-Indo-Europeanspeaking communities would have moved into Indo-European speaking communities, and adopt their language [6]. Over time this would lead to an increased genetic and cultural dominance and the consolidation of one or more Indo-European dialects.

Our data allow us to identify the institution of exogamy linked to patrilocal/virilocal residence for women. These results are supported by the identification of a father and daughter buried in British Bell Beakers context in Amesbury Down and Porton Down, being 6.5 kilometers apart. This kinship model was widespread among historical Indo-European-speaking societies and has previously been hypothesized for the Proto- Indo-European language (PIE) community by methods of linguistic reconstruction [61: 212, 63-67]. Linguistic indicators of exogamy consist mainly of reconstructed Proto-Indo-European vocabulary such as a word for 'brideprice' (*h₁uedmon), and the synonymy of the verbs 'to wed' and 'to lead' (*uod^heieti), suggesting that the bride was led away from her ancestral to her new husband's household [64: 199). Patrilocality and the consequential remoteness of the wife's relatives is further implied by the fact that the Proto-Indo-European reconstructed kinship terms show a strong bias towards names for the relatives of the husband as opposed to a marked absence for those of the wife (Fig 9C). Our study thus provides the first identification of potential continuity between the linguistically reconstructed kinship structures of Proto-Indo-European speakers in the late third millennium BC and that of their linguistic descendants as they are found in the earliest historical sources. In our data, we are further able to identify one dominant genetic male lineage, while there are multiple female lines, suggesting a strong patriarchal and patrilineal dominance through time. This resembles the patrilineal household that has been reconstructed for Proto-Indo-European, consisting of the master of the house (*dems potis), his wife (*potnih₂), sons (*suHnus), unmarried daughters (*d^hugh₂tēr), daughters-in-law (*snusos) and grandchildren (*nepōts) [61: Table 12.1, 63, 64, 67, 68]. This model bears resemblance to the so-called Omaha kinship system. The Omaha kinship system can be characterized in the following way: "Agnatic ties, especially between male siblings are emphasised, and the household made up of agnatically related males, their wives and offspring, is usually highly solidary and the most important political and economic unit.... Strong controls are exercised over the actions of group members, usually under the autocratic rule of the household head, and particularly over wives and their offspring. Residence at marriage is strictly virilocal, bride wealth payments are usually high and there may be severe sanctions against divorce and adultery" [65]. Accordingly, our two cemeteries represent household leaders and their close kin.

In the Omaha kinship system those male lineages/households that were successful in marrying out their daughters to alliance partners 'would not only receive more bride wealth than others, but also have the potential for receiving foster sons who would move to their mother's brother and become young warriors' [69: 238]. Fosterage of young boys in their mother's family was common in early Indo-European-speaking societies, such as Germanic and Celtic groups, typically at a maternal uncle [66, 67, 70, 71: 123]. We identified one possible case in Irlbach, the juvenile boy IRL 11 displaying a non-local ⁸⁷Sr/⁸⁶Sr signature, whose genetic father lay next to him in the cemetery and had a different and local signature. Thus, this boy could had been raised in a different locality, perhaps with his maternal uncle, who in Omaha terminology is equated with the grandfather (PIE *h₂euh₂os), and then returned just before entering adolescent age. Similar evidence is perhaps documented for Eulau, grave 98 where the supposed mother of the two children in this triple burial is definitely not the biological mother [10: 18228], and for seemingly three burials around Augsburg [14, 72: 255]. It corresponds to the observation that the word for 'brother' in early Indo-European was used in a wider sense, to indicate a group of young males related by kinship or common social affiliation, e.g. members of the same 'brotherhood' [61: 214], an institution also documented archaeologically [73].

An important aspect of the *Omaha* kinship system is its flexibility and potential for expansion. Although highly opportunistic, it had one rule that one was not allowed to marry twice into the same family. If such a rule was in place, this would in turn produce more variable alliances with other families, and thus expand potential political support, whether for exchange/ trade or when mobilizing for hunt/warfare. In accordance with this, we can identify multiple female mitochondrial haplotypes at both cemeteries, identifying female genetic inheritance. Thus, while there is only one dominant Y-chromosome haplogroup (R1b-M269-P312), there are multiple female lineages, and not a single mitochondrial haplotype is identical in both cemeteries despite them being only 17 kilometers apart and mostly contemporaneous. This evidence supports the notion that marriage was indeed an instrument in creating widespread alliances, which was useful in a settlement structure of singular homesteads spread out in the landscape. It also supports the proposition by Knipper et al. [13] that genetic diversity increases over time in such a system. Finally, it granted women an important role maintaining family ties in an expansionist alliance system, and coming from outside they would bring new skills into the household [74: chapter 6].

While the linguistic reconstruction of the original Proto-Indo-European language system roughly corresponds with an Omaha system, the traditions of the Bell Beaker communities were no doubt characterized by innovations. For instance, the typically Omaha feature called generational skewing, i.e. the use of identical kinship terms for male cross-relatives on the mother's side, cannot be reconstructed for the Indo-European proto-language [contra 75]. The evidence for this feature emerged independently in several Indo-European languages spoken in Europe, and is absent in Asia [76]. It therefore likely evolved secondarily in post-Yamnaya contexts. When mobile steppe pastoralists adopted a more sedentary lifestyle, allowing for intensified contact with other nuclear families and especially relatives of the mother, new kinship terms were added to the languages along with new kinship roles. It is this innovated patrilineal and patrilocal kinship model that could have facilitated the spread of Indo-European dialects according to the model proposed by Lansing et al. [62].

Our cemeteries are slightly later than those Bell Beaker grave groups around Augsburg, with some good overlap existing, and the diversity of mitochondrial haplotypes in Irlbach is similar to those in Augsburg, while is lower in Alburg. Rather it seems that higher or lower number of mitochondrial haplotypes reflect either group hetero/homogeneity or successful or less successful marriage strategies. Regarding the latter, it seems that competition was at work between the settlements in Irlbach and Alburg as they do not share any mitochondrial female lines. This raises the question how far-reaching such marriage alliances were during the Bell Beaker culture and its time. We have in Alburg one case of a woman coming from across the Danube river, and the other ⁸⁷Sr/⁸⁶Sr outliers perhaps from the same place. Around Augsburg, Knipper et al. 2017 assumes a catchment along the Lech river, with the nearby Ries region, c. 60 kilometers away, being the nearest occurrence of more radiogenic ⁸⁷Sr/⁸⁶Sr values. We now know that during the Nordic Bronze Age, a 1000 years later, young women could move 4–500 kilometers or more, as in the case of the 'Skrydstrup woman' [77], if the interpretation of the bio-available strontium for that site is correct [78].

Gender balance is nearly one to one between males and females. Having also failed to detect half-siblings, our evidence thus suggests monogamy as a dominant principle. When it comes to age differentiation there are some imbalances: There are clearly more juvenile (teenage) men (5:1), which suggests higher mortality or perhaps selection of certain males for burial. Here we should consider the effects of primogeniture, which implied strong continuity in the transmission of property as well as genes in the male line. However, it also produces males who would have to look elsewhere for their future. These are therefore a strong mobilizing group for colonizing new settlements and thus expand the group, but until they are initiated as grown up they are often organized in a special institution of youth war bands to train them for their future [6, 73]. This may also have been a period of risks and early death, whereas young girls were probably married out already when they entered puberty, which might go some way to explain the discrepancy in the cemetery. This reminds again of the later cases around

Augsburg [13, 14] and of the 'Skydstrup woman', who had moved from Central Europe to Denmark at the age of 14, most probably as part of a marriage alliance [77].

Our two cemeteries not only started but also terminated at approximately the same time, which corresponds to periods of wider termination of cemeteries in the region and the foundation of cemeteries in new locations [15, 30, 31, 45]. There seems thus to have existed a certain dynamic in the settlement system, with cycles of changing locations after ~100 years. At Alburg, the first to be buried were two brothers, with perhaps a third brother to have been buried next to them. However only the two lived long enough to became fathers and grandfathers of later offspring to be also buried in the cemetery. Three brothers as founding fathers play a special role in much later Indo-European folklore and mythology [79], and may reflect the role of sons without primogeniture inheritance in founding new families/households. It corresponds to the role of triplism in mythology and symbolism [80: 208]. While we have documented that the cemeteries contained four to six family generations, members of new and of related kin appear to have joined the existing group at Irlbach towards the end of the cycle, perhaps indicating the start of the relocation of the settlement and a new period of expansion.

These observations underline the inherent expansionist dynamics of the social system we have described with continuity from Corded Ware to Bell Beaker culture. This type of social organization stands, however, in some opposition to genetic and ⁸⁷Sr/⁸⁶Sr results from the Globular Amphora culture mass burial of Koszyce (Poland), being ~600 years earlier [81]. Similar to our example, mitochondrial variation (six haplotypes) is larger than Y-chromosome variation, as only one Y chromosome haplotype has been identified. This suggests exogamic marriage relations, virilocal residence and patrilineal descent, like in Alburg and Irlbach, and probably widely practised in Neolithic [82] and Early Bronze Age [13, 14] Europe. However, there are also differences. At Koszyce it seems that four nuclear families, or parts of them, form a single large extended family and therefore the kinship principles might be of a different nature. The mitochondrial haplotypes are far less varied than in the Bell Beaker culture (six different ones out of 15 individuals) and several brothers were sharing the same father but different mothers, who in turn might have nevertheless been related to each other [81]. This speaks either of a non-monogamous system, or of serial monogamy. Also, the low mitochondrial variation can suggest a fundamentally different marriage system, or is just an indication of an overall more genetically homogenous society. Thus, there are indications that Corded Ware and Bell Beaker social organization was of a different nature than that of preceding Neolithic societies, but there is still much to be learned from future research.

Conclusions

The extraction and combination of many types of evidence–archaeological, anthropological, strontium/oxygen isotopes and ancient DNA–has allowed an unprecedented high-resolution interpretative narrative of the lives of two families who lived little more than 4000 years ago. The results correspond to what is known about the earliest attested Indo-European societies and the linguistic reconstruction of the Indo-European proto-language. The evidence sustained the reconstruction of a kinship structure that was based on a dominant male line that married in women from other groups and married out their own daughters in this way building up a network of alliances, which could become part of a competitive mobilization in periods of unrest, and perhaps also to secure access to resources like metal. Such a system corresponds to the well-documented *Omaha* kinship structure of exogamy linked to virilocal residence and patrilineal descent, and primogeniture. It favored an expansive settlement policy, and it also provides for the first time a realistic model for the spread of a prehistoric language family along male lineages, as well as their genetic dominance through time. As a result

most modern Europeans of the northern and western half of the Continent are genetically related to Corded Ware and Bell Beaker people of the third millennium BC, and probably speak evolved forms of their languages as well. It should, however, be noted that although archaeological and linguistic evidence provide a rather homologous or shared picture, such a social organization is not exclusively Indo-European but may also be found in later pastoral / agro-pastoral societies, based on similarities in economic organization [83], also reflected in the *Omaha* kinship system. Thus, we propose that our archaeological case study provides a historically particular match between archaeogenetic and linguistic-anthropological reconstructions of the kinship systems that may attain stronger generalizing power by future studies [4]. However, since our results concur with those from the Lech valley near Augsburg in Bavaria, it seems likely that we are dealing with an institutionalized practice covering a wider segment of Bell Beaker society, however rooted in Corded Ware society. Our model of an expansionist social organization may thus serve as a test case for further comparative studies.

Supporting information

S1 Table. (XLSX)

Acknowledgments

We want to thank Eske Willerslev, Geogenetics, Copenhagen, for his support of this research. David Reich wishes to mention that he is also an investigator of the Howard Hughes Medical Institute. We are grateful to Tian Chen Zeng, Dept. of Human Evolutionary Biology at Harvard University, for his work on better visualizing Fig 5.

Author Contributions

- **Conceptualization:** Kate Robson Brown, Richard J. Harrison, Francois Bertemes, Kristian Kristiansen, Volker Heyd.
- **Data curation:** Karl-Göran Sjögren, Iñigo Olalde, Sophie Carver, Tim Knowles, Peter Schröter, Volker Heyd.
- Formal analysis: Karl-Göran Sjögren, Iñigo Olalde, Sophie Carver, Morten E. Allentoft, Tim Knowles, Keri A. Brown, Volker Heyd.

Funding acquisition: Francois Bertemes, David Reich, Kristian Kristiansen, Volker Heyd.

Methodology: Iñigo Olalde, Guus Kroonen, David Reich, Kristian Kristiansen, Volker Heyd.

Project administration: Karl-Göran Sjögren, Kristian Kristiansen, Volker Heyd.

Resources: Peter Schröter, Volker Heyd.

- Supervision: Alistair W. G. Pike, Kate Robson Brown, Richard J. Harrison, Francois Bertemes, David Reich, Volker Heyd.
- Writing original draft: Karl-Göran Sjögren, Guus Kroonen, Kristian Kristiansen, Volker Heyd.
- Writing review & editing: Karl-Göran Sjögren, Iñigo Olalde, Sophie Carver, Morten E. Allentoft, Guus Kroonen, Alistair W. G. Pike, Keri A. Brown, Kate Robson Brown, Richard J. Harrison, Francois Bertemes, David Reich, Kristian Kristiansen, Volker Heyd.

References

- Allentoft ME et al., Population genomics of Bronze Age Eurasia. Nature 2015; 522: 167–172. <u>https://doi.org/10.1038/nature14507 PMID: 26062507</u>
- 2. Haak W et al., Massive migration from the steppe was a source for Indo-European languages in Europe. Nature 2015; 522: 207–211. https://doi.org/10.1038/nature14317 PMID: 25731166
- Olalde I et al., The Beaker Phenomenon and the Genomic Transformation of Northwest Europe. Nature 2018; 555: 190–196. https://doi.org/10.1038/nature25738 PMID: 29466337
- 4. Furholt M, Re-integrating Archaeology: A Contribution to aDNA Studies and the Migration Discourse on the 3rd Millennium BC in Europe. Proc Prehistoric Soc 2019; 85. https://doi.org/10.1017/ppr.2019.4
- Iversen R, Kroonen G, Talking Neolithic: Linguistic and Archaeological Perspectives on How Indo-European Was Implemented in Southern Scandinavia. American J Arch 2017; 121/4: 11–25. https://doi.org/10.3764/aja.121.4.0511
- 6. Kristiansen K et al., Re-theorising mobility and the formation of culture and language among the Corded Ware Culture in Europe. Antiquity 2017; 91: 334–347.
- 7. Sjögren K-G, Price TD, Kristiansen K, Diet and mobility in the Corded Ware of central Europe. PLoS One 2016; 11:e0155083. https://doi.org/10.1371/journal.pone.0155083 PMID: 27223117
- Goldberg A, Günther T, Rosenberg NA, Jakobsson M, Ancient X chromosomes reveal contrasting sex bias in Neolithic and Bronze Age Eurasian migrations. Proc Natl Acad Sci USA 2017; 114/10: 2657– 2662. https://doi.org/10.1073/pnas.1616392114 PMID: 28223527
- Zeng TC, Aw AJ, Feldman MW, Cultural hitchhiking and competition between patrilineal kin groups explain the post-Neolithic Y-chromosome bottleneck. Nature Comm. 2018; 9: 2077. <u>https://doi.org/10. 1038/s41467-018-04375-6 PMID: 29802241</u>
- Lazaridis I, Reich D, Failure to replicate a genetic signal for sex bias in the steppe migration into central Europe. Proc Natl Acad Sci USA 2017; 114/20: E3873–E3874. https://doi.org/10.1073/pnas. 1704308114 PMID: 28476764
- Goldberg A, Günther T, Rosenberg NA, Jakobsson M, Reply to Lazaridis and Reich: Robust modelbased inference of male-biased admixture during Bronze Age migration from the Pontic-Caspian Steppe. Proc Natl Acad Sci USA 2017; 114/20: E3875–E3877. <u>https://doi.org/10.1073/pnas.</u> 1704442114 PMID: 28476765
- Haak W et al., Ancient DNA, Strontium isotopes, and osteological analyses shed light on social and kinship organization of the Later Stone Age. Proc Natl Acad Sci USA 2008; 105: 18226–18231. https://doi. org/10.1073/pnas.0807592105 PMID: 19015520
- Knipper C et al., Female exogamy and gene pool diversification at the transition from the Final Neolithic to the Early Bronze Age in central Europe. Proc Natl Acad Sci USA 2017; 114: 10083–10088. <u>https:// doi.org/10.1073/pnas.1706355114 PMID: 28874531</u>
- Mittnik A et al., Kinship-based social inequality in Bronze Age Europe. Science 2019; <u>https://doi.org/10.1126/science.aax6219 PMID: 31601705</u>
- 15. Heyd V, Die Spätkupferzeit in Süddeutschland. Habelt; 2000.
- Brothwell DR, Digging up Bones, 3rd edition. Cornell University Press; 1981. <u>https://doi.org/10.1002/ajpa.1330560425 PMID: 7032314</u>
- 17. White TD, Folkens PA, The Human Bone Manual. Elsevier Academic Press; 2005.
- **18.** Bass WM, Human Osteology: a field and laboratory guide. Special Publication No. 2 of the Missouri Archaeological Society. Springfield; 1987.
- 19. Chamberlain A, Interpreting the Past: Human Remains. British Museum Press; 1994.
- 20. Scheuer L, Black S, Developmental Juvenile Osteology. Academic Press; 2000.
- 21. Meindl RS, Lovejoy CO, Ectocranial Suture Closure: A Revised Method for the Determination of Skeletal Age at Death Based on the Lateral-Anterior Sutures. American J Physical Anthrop 1985; 68: 57–66. https://doi.org/10.1002/ajpa.1330680106 PMID: 4061602
- 22. Berry AC, Berry RJ, Epigenetic variation in the human cranium. J Anatomy 1967; 101: 361–379. PMID: 4227311
- 23. Buikstra JC, Ubelaker DH, Standards for Data Collection from Human Skeletal Remains. Arkansas Archaeological Survey, Research Series 44. Fayetteville; 1994. https://doi.org/10.1073/pnas.91.6. 2091 PMID: 8134354
- 24. Mann RW, Hunt DR, Lozanoff S, Photographic Regional Atlas of Non-Metric Traits and Anatomical Variants in the Human Skeleton. Charles C Thomas Publisher Ltd; 2016.
- **25.** Hauser D, De Stefano GF, Epigenetic Variants of the Human Skull. Schweizerbart Science Publishers; 1989.

- Trotter M, Estimation of stature from intact long limb bones. In: Stewart TD, ed. Personal Identification in Mass Disasters. National Museum of Natural History Washington; 1970. pp. 71–84.
- McKinley JI, Compiling a skeletal inventory: disarticulated and co-mingled remains. In: Brickley M, McKinley JI, eds. Guidelines to the Standards for Recording Human Remains. Institute of Field Archaeologists paper 7; 2004. pp. 14–17.
- 28. Winterholler B, Untersuchungen zur Mobilität archäologischer Gruppen anhand von Strontiumisotopenverhältnissen. Unpublished diploma thesis. TU Freiburg; 2004.
- Price TD, Knipper C, Grupe G, Smrcka V, Strontium isotopes and prehistoric human migration. Eur J Arch 2004; 7: 9–40.
- Heyd V, Winterholler B, Böhm K, Pernicka E, Mobilität, Strontiumisotopie und Subsistenz in der süddeutschen Glockenbecherkultur. Ber Bayer Bodendenkmalpfl 2004; 43/44: 109–135.
- Bertemes F, Heyd V, 2200 BC–Innovation or Evolution? In: Meller H et al. eds. 2200 BC–A Climatic Breakdown as a Cause for the Collapse of the Old World? Landesamt für Denkmalpflege und Archäologie Sachsen-Anhalt; 2015. pp. 561–578.
- Steiger RH, Jaeger E, Subcommission of geochronology–convention on the use of decay constants in geo- and cosmo-chronology. Earth and Planetary Sci Letters 1977; 36: 359–362.
- Rohland N, Harney E, Mallick S, Nordenfelt S, Reich D, Partial Uracil–DNA–Glycosylase Treatment for Screening of Ancient DNA. Philosophical Transactions R Soc London B 370, 2015. https://doi.org/10. 1098/rstb.2013.0624 PMID: 25487342
- Fu Q et al., An Early Modern Human from Romania with a Recent Neanderthal Ancestor. Nature 2015; 524: 216–219. https://doi.org/10.1038/nature14558 PMID: 26098372
- Weissensteiner H et al., HaploGrep 2: Mitochondrial Haplogroup Classification in the Era of High-Throughput Sequencing." Nucleic Acids Res 2016; 44 (W1): W58–63. https://doi.org/10.1093/nar/ gkw233 PMID: 27084951
- Skoglund P, Storä J, Götherström A, Jakobsson M, Accurate Sex Identification of Ancient Human Remains Using DNA Shotgun Sequencing. J Arch Sci 2013; 40/ 12: 4477–4482. <u>https://doi.org/10.1016/j.jas.2013.07.004</u>
- Olalde I et al., The Genomic History of the Iberian Peninsula over the Past 8000 Years. Science 2019; 363: 1230–1234. https://doi.org/10.1126/science.aav4040 PMID: 30872528
- Patterson N, Price AL, Reich D, Population Structure and Eigenanalysis. PLoS Genetics 2006; 2/12: e190 (2006). https://doi.org/10.1371/journal.pgen.0020190 PMID: 17194218
- Mathieson I et al., Genome-Wide Patterns of Selection in 230 Ancient Eurasians. Nature 2015; 528: 499–503. https://doi.org/10.1038/nature16152 PMID: 26595274
- Lipson M et al., Parallel Ancient Genomic Transects Reveal Complex Population History of Early European Farmers. Nature 2017; 551: 368–372. https://doi.org/10.1038/nature24476 PMID: 29144465
- Cassidy L et al., Neolithic and Bronze Age Migration to Ireland and Establishment of the Insular Atlantic Genome. Proc Natl Acad Sci USA 2016; 113/2: 1–6. https://doi.org/10.1073/pnas.1518445113 PMID: 26712024
- 42. Olalde I et al., A Common Genetic Origin for Early Farmers from Mediterranean Cardial and Central European LBK Cultures. Molecular Biology and Evolution 2015; 32: 3132–3142. https://doi.org/10. 1093/molbev/msv181 PMID: 26337550
- Kilinc G et al., The Demographic Development of the First Farmers in Anatolia. Current Biology 2016; 26: 1–8. https://doi.org/10.1016/j.cub.2015.11.020 PMID: 26725201
- Omrak A, Genomic Evidence Establishes Anatolia as the Source of the European Neolithic Gene Pool. Current Biology 2016; 26: 270–275. https://doi.org/10.1016/j.cub.2015.12.019 PMID: 26748850
- Heyd V, Families, Prestige Goods, Warriors and Complex Societies: Beaker Groups of the 3rd Millennium cal BC along the Upper and Middle Danube. Proc Prehistoric Soc 2007; 73: 321–370.
- **46.** Pozzi L, Ramiro Farinas D, Infant and child mortality in the past. Ann démographie historique 2015; 129/1: 55–75.
- 47. Rebay-Salisbury K. et. al., Motherhood at Early Bronze Age Unterhautzenthal, Lower Austria. Arch Austriaca 2018; 102: 71–134.
- Sahaipal DT, Pichora D, Septal aperture: an anatomic variant predisposing to bilateral low-energy fractures of the distal humerus. Canadian J Surgery 2006; 49: 363–364.
- Grupe G, Price TD, Schröter P, Söllner F, Mobility of Bell Beaker people revealed by strontium isotope ratios of tooth and bone: a study of southern Bavarian skeletal remains. Appl Geochem 1997; 12: 517– 525.

- Chenery CA, Pashley V, Lamb AL, Sloane HJ, Evans JA, The oxygen isotope relationship between the phosphate and structural carbonate fractions of human bioapatite. *Rapid Communications in Mass* Spectrometry 2012; 26:309–319. https://doi.org/10.1002/rcm.5331 PMID: 22223318
- 51. Fox R, Kinship and Marriage. An Anthropological Perspective. Penguin Books; 1967.
- 52. Levi-Strauss C, The Elementary Structures of Kinship. Beacon Press, Boston; 1969.
- Friedman J, Tribes, States, and Transformation. In Bloch M ed. Marxist Analysis and Social Anthropology. Malaby Press, London; 1975. pp. 161–202.
- Gailey CW, Kinship to Kingship. Gender, Hierarchy and State Formation in the Tongan Islands. Texas University Press, Austin; 1987.
- 55. Helms MW, Access to Origins. Affines, Ancestors and Aristocrats. University of Texas Press, Austin; 1998.
- Korotayev A, Borinskaya S, Starosin G, Evolution of Eurasian and African Family Systems, Cross-Cultural Research, Comparative Linguistics, and Deep History. Social Evolution and History 2019; 18/2: 286–312. https://doi.org/10.30884/seh/2019.02.15
- Bosch T, Archäologische Untersuchungen zur Frage von Sozialstrukturen in der Ostgruppe des Glockenbecherphänomens anhand des Fundgutes. PhD thesis. Univ. Regensburg; 2009. <u>https://epub.uniregensburg.de/12309/1/1_Diss_tex.pdf</u>.
- Schwarz M, Studien zur Sozialstruktur der Glockenbecherkultur im Bereich der Ostgruppe auf der Grundlage der Grabfunde. Saarbrücker Beiträge Altertumskunde 85. Habelt; 2008.
- 59. Knipper C A Distinct Section of the Early Bronze Age Society? Stable Isotope Investigations of Burials in Settlement Pits and Multiple Inhumations of the Unetice Culture in Central Germany. American J Physical Anthrop 2016; 159/3: 496–516. https://doi.org/10.1002/ajpa.22892 PMID: 26572071
- Johnson KM, Paul KS, Bioarchaeology and Kinship: Integrating Theory, Social Relatedness, and Biology in Ancient Family Research. J Arch Res 2016; 24: 75–123.
- Mallory JP, Adams DQ, The Oxford Introduction to Proto-Indo-European and the Proto-Indo-European World. Oxford University Press; 2006.
- Lansing JS et al., Kinship structures create persistent channels for language transmissions. Proc Natl Acad Sci USA 2017; 114/49: 12910–12915. <u>https://doi.org/10.1073/pnas.1706416114</u> PMID: 29158378
- Delbrück B, Die indogermanischen Verwandschaftsnamen: ein Beitrag zur vergleichenden Alterthumskunde. Leipzig; 1889.
- 64. Szemerényi O, Studies in the kinship terminology of the Indo-European languages, with special reference to Indian, Iranian, Greek and Latin. Acta Iranica 17. Brill; 1977.
- 65. Rowlands M, Kinship, alliance and exchange in the European Bronze Age. In: Barrett J, Bradley R, eds. Settlement and Society in the British Later Bronze Age. BAR British Series 83. Archaeopress; 1980. pp. 15–55.
- 66. Olsen BA, Kin, clan and community in Proto-Indo-European. In: Whitehead Nielsen B, Olsen BA eds. Kin, clan and community in prehistoric Europe Museum. Tusculanum Press; 2019.
- **67.** Olsen BA, Aspects of family structure among the Indo-Europeans. In: Olsen BA, Olander T, Kristiansen K, eds. Indo-European languages and society in prehistory. Oxbow Books; 2019. pp. 145–164.
- 68. Pronk TC, On mobility, kinship and marriage in Indo-European society (forthcoming).
- Kristiansen K, Larsson TB, The rise of Bronze Age society. Travels, Transmissions and Transformations. Cambridge University Press; 2005.
- 70. Bremmer J, Avunculate and fosterage. J Indo-European Stud 1976; 4: 65–67.
- 71. Mallory JP, In search of the Indo-Europeans: language, archaeology, and myth. Thames and Hudson; 1989.
- 72. Massy K et al., Patterns of Transformation from the Final Neolithic to the Early Bronze Age: A Case Study from the Lech Valley South of Augsburg. In: Stockhammer PW, Maran J, eds. Appropriating innovations. Entangled knowledge in Eurasia, 5000–1500 BCE. Oxbow; 2017. pp. 241–261.
- 73. Anthony DW, Brown D, The dogs of war: A Bronze Age initiation ritual in the Russian steppes. J Anthrop Arch 2017; 48: 134–148.
- Cameron CM, Captives. How Stolen People Changed the World. University of Nebraska Press, Lincoln & London; 2016.
- 75. Friedrich P, Proto-Indo-European Kinship. Ethnology 1966; 5: 1–36.
- Hettrich H, Indo-European Kinship Terminology in Linguistics and Anthropology. Anthrop Linguistics 1985; 27: 453–480.

- 77. Frei KM et al., A matter of months: High precision migration chronology of a Bronze Age female, PLoS One 2017; 12(6): e0178834. https://doi.org/10.1371/journal.pone.0178834 PMID: 28582402
- 78. Thomsen E, Andreasen R, Agricultural lime disturbs natural strontium isotope variations: Implications for provenance and migration studies. Science Advances 2019; 5: eaav8083. <u>https://doi.org/10.1126/sciadv.aav8083 PMID: 30891501</u>
- 79. Graça da Silva S, Tehrani JJ, Comparative phylogenetic analyses uncover the ancient roots of Indo-European folktales. R Soc Open Sci 2016; 3: 150645. <u>https://doi.org/10.1098/rsos.150645</u> PMID: 26909191
- 80. Green M, The Gods of the Celts. Sutton; 1986.
- Schroeder H et al., Blood ties: Unravelling ancestry, kinship, and violence in a Late Neolithic mass grave. Proc Natl Acad Sci USA 2019; 116/22: 10705–10710. <u>https://doi.org/10.1073/pnas.1820210116</u> PMID: 31061125
- Brown KA, Women on the move: the DNA evidence for female mobility and exogamy in prehistory. In: Leary J ed. Past Mobilities; Archaeological Approaches to Movement and Mobility. Ashgate Publishing; 2014. pp. 155–173.
- 83. Lincoln B, Priests, Warriors and Cattle. A Study in the Ecology of Religion. University of California Press; 1981.